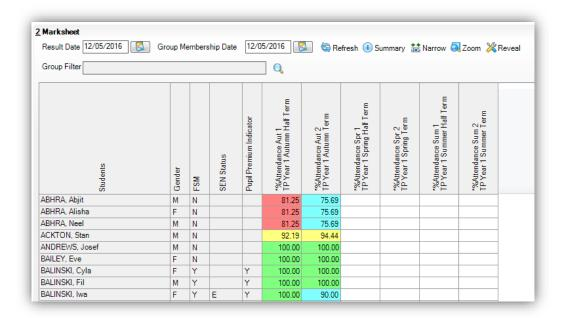
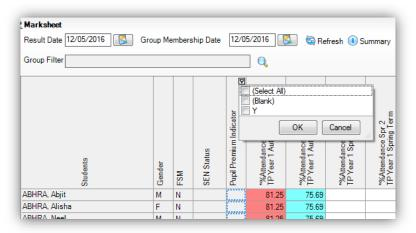
Attendance tracking individual pupils:

Utilise the Assessment marksheets to create pupil tracking for attendance, the screen shot below shows half termly attendance tracking.

Apply contextual data to the marksheets to allow easy analysis.

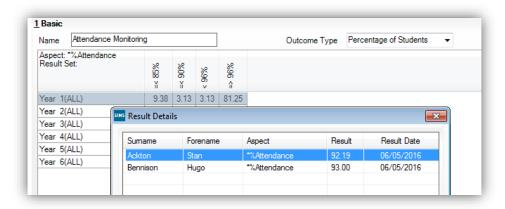


Data can be filtered on the marksheet to allow further analysis:



Analysis and tracking grids can be created to collate the data from the tracking marksheets and allow you to quickly analyse groups.

Below is a group analysis providing the percentage of pupils within an attendance band, the band is defined by school. Double-clicking on the cell will give you the pupils making up the percentage within the selected band. The data can be filtered on raw data.



The tracking grid below identifies groups of pupils, e.g. those pupil's whose attendance is below 90%. The attendance bands are defined by the school. The data can also be filtered on the contextual data, e.g. pupil premium, gender.

